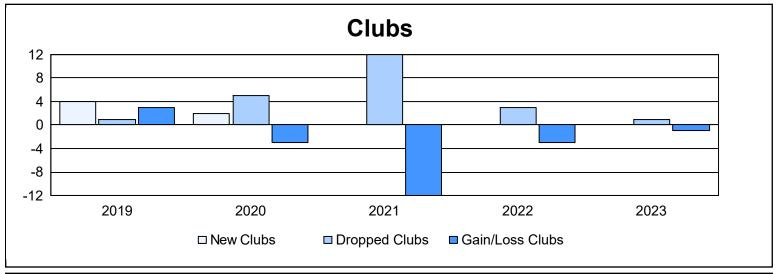
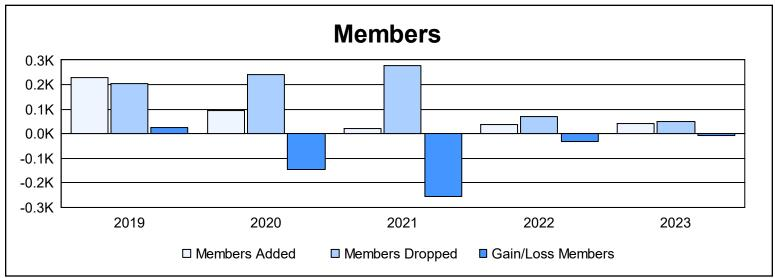
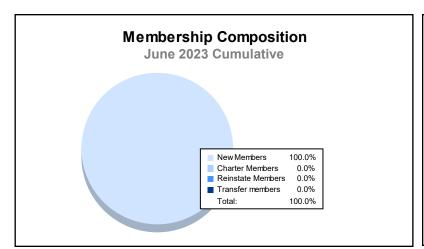
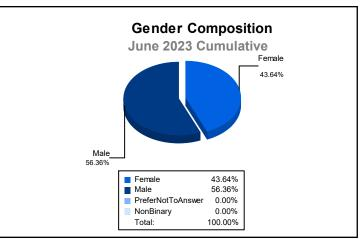
District 132 As of June 2023 Cumulative

Year	New Clubs	Dropped Clubs	Gain/ Loss Clubs	New Members	Charter Members	Reinstate Members	Transfer Members	Total Member Added	Total Members Dropped	Gain/ Loss Members
2018-2019	4	1	3	69	141	19	0	229	206	23
2019-2020	2	5	-3	43	44	1	7	95	241	-146
2020-2021	0	12	-12	10	7	3	0	20	277	-257
2021-2022	0	3	-3	25	8	3	0	36	69	-33
2022-2023	0	1	-1	42	0	0	0	42	51	-9
Average	1	4	-3	38	40	5	1	84	169	-84









MBR0065 Page 2 of 2 2/9/2024 1:27:54PM